2020-21 Texas Academic Performance Report (TAPR)

District Name: AUSTIN ISD

Campus Name: WOOTEN EL

Campus Number: 227901144

2021 Accountability Rating: Not Rated: Declared State of Disaster

This page is intentionally blank.

Texas Education Agency 2020-21 STAAR Performance (TAPR) WOOTEN EL (227901144) - AUSTIN ISD - TRAVIS COUNTY

Due to the cancellation of spring 2020 STAAR, 2021 and 2019 STAAR data are shown.					
School Year	l State District Campus	African American Hispanic White	American Pa e Indian Asian Isla	Two or Special Sp acific More Ed ander Races (Current) (Fo	Non- ecial Continu- Continu- Ed ously ously rmer) Enrolled Enrolled

Texas Education Agency 2018-19 Progress (TAPR) WOOTEN EL (227901144) - AUSTIN ISD - TRAVIS COUNTY

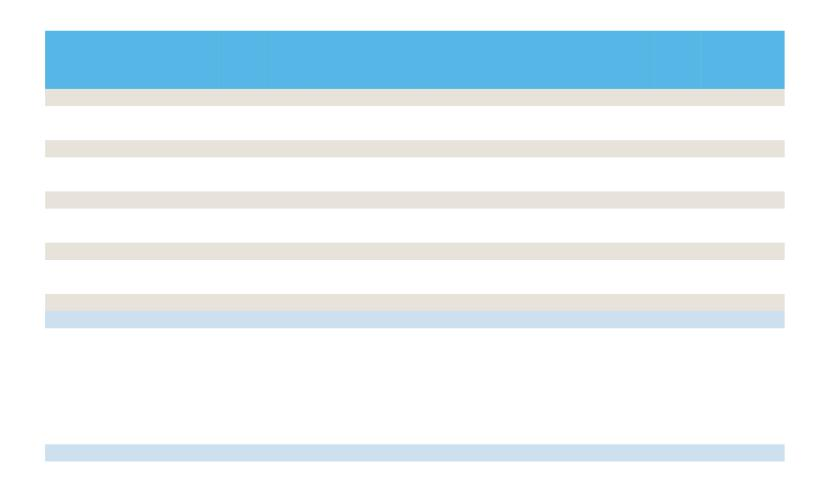
Due to the cancellation of spring 2020 STAAR, 2019 and 2018 progress data are shown.

Schoo Year		District	Campus	African American	Hispanic		American Indian		Pacific	More		Ed	ously	ously	Econ	EB/EL (Current & Monitored)
School Progress Domain - Academic Growth Score by																

Texas Education Agency 2020-21 Bilingual Education/English as a Second Language (Current EB Students/EL) (TAPR) WOOTEN EL (227901144) - AUSTIN ISD - TRAVIS COUNTY

Due to the cancellation of spring 2020 STAAR, 2021 and 2019 STAAR data are shown.

- * Indicates results are masked due to small numbers to protect student confidentiality.
- Indicates there are no students in the group.
 Blank cell indicates there are no data available in the group.



Texas Education Agency 2020-21 Attendance, Graduation, and Dropout Rates (TAPR) WOOTEN EL (227901144) - AUSTIN ISD - TRAVIS COUNTY

State District		

Texas Education Agency 2020-21 Graduation Profile (TAPR) WOOTEN EL (227901144) - AUSTIN ISD - TRAVIS COUNTY

		Campus Percent		State Count
Graduates (2019-20 Annual Gradu	ıates)			
Total Graduates	-	-	4,530	360,220
By Ethnicity:				
African American	-	-	343	44,729
Hispanic	-	-	2,337	184,060
White	-	-	1,473	105,215
American Indian	-	-	6	1,226
Asian	-	-	241	17,126
Pacific Islander	-	-	4	557
Two or More Races	-	-	126	7,307
By Graduation Type:				
Minimum H.S. Program	-	-	35	1,512
Recommended H.S. Program/Distinguished Achievement Program	-	-	1	952
Foundation H.S. Program (No Endorsement)	-	-	353	49,535
Foundation H.S. Program (Endorsement)	-	-	125	15,689
Foundation H.S. Program (DLA)	-	-	4,016	292,532
Special Education Graduates	-	-	440	29,018
Economically Disadvantaged Graduates	-	-	1,836	187,187
Emergent Bilingual (EB)/English Learner (EL) Graduates	-	-		

Texas Education Agency 2020-21 College, Career, and Military Readiness (CCMR) (TAPR) WOOTEN EL (227901144) - AUSTIN ISD - TRAVIS COUNTY

There is no data for this campus.

Texas Education Agency 2020-21 CCMR-Related Indicators (TAPR) WOOTEN EL (227901144) - AUSTIN ISD - TRAVIS COUNTY


There is no data for this campus.


Texas Education Agency 2020-21 Other Postsecondary Indicators (TAPR) WOOTEN EL (227901144) - AUSTIN ISD - TRAVIS COUNTY

There is no data for this campus.

Texas Education Agency 2020-21 Student Information (TAPR) WOOTEN EL (227901144) - AUSTIN ISD - TRAVIS COUNTY

		Membership			Enrollment			
	Car	mpus			Car	npus		
Student Information	Count	Percent	District	State	Count	Percent	District	State
Total Students	384	100.0%	74,725	5,359,040	384	100.0%	74,871	5,371,586
Students by Grade:								
Early Childhood Education	3	0.8%	0.2%	0.3%	3	0.8%	0.2%	0.4%
Pre-Kindergarten	66	17.2%	4.5%	3.7%	66	17.2%	4.5%	3.7%
Kindergarten	59	15.4%	7.6%	6.7%	59	15.4%	7.6%	6.7%
Grade 1	49	12.8%	7.7%	7.1%	49	12.8%	7.7%	





Texas Education Agency 2020-21 Staff Information (TAPR) WOOTEN EL (227901144) - AUSTIN ISD - TRAVIS COUNTY

Campus	

Texas Education Agency 2020-21 Staff Information (TAPR) WOOTEN EL (227901144) - AUSTIN ISD - TRAVIS COUNTY

- Indicates there are no students in the group.
- * Indicates results are masked due to small numbers to protect student confidentiality.
- ** When only one student disability or assessment group is masked, then the second smallest student disability or assessment group is masked regardless of size.

 n/a Indicates data reporting is not applicable for this group.
- ? Indicates that the data for this item were statistically improbable or were reported outside a reasonable range.

Link to: PEIMS Financial Standard Reports 2019-20 Financial Actual Report

(To open link in a new window, press the "Ctrl" key and click on the link.)